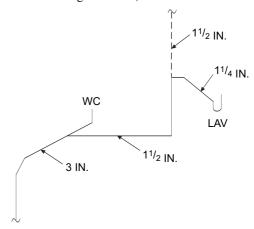
## **APPENDIX N**

## **VENTING METHODS**

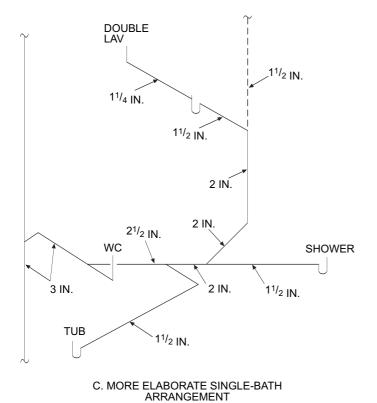
(Not Adopted by the State of Oregon)

(This appendix is informative and is not part of the code. This appendix provides examples of various of venting methods.)

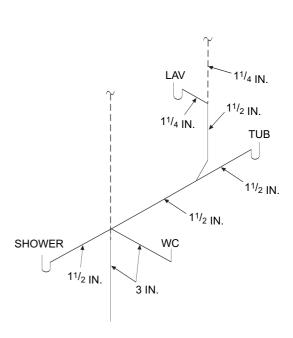
A. TYPICAL SINGLE-BATH ARRANGEMENT



**B. TYPICAL POWDER ROOM** 



For SI: 1 inch = 25.4 mm.



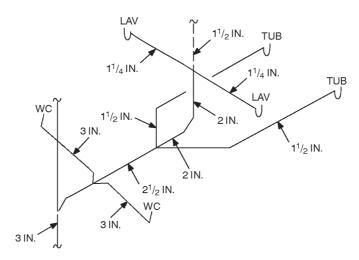
D. COMBINATION WET- AND STACK-VENTING WITH STACK FITTING

FIGURE N1
TYPICAL SINGLE-BATH WET-VENT ARRANGEMENTS

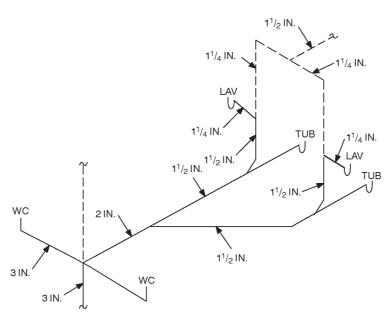
2011 OREGON RESIDENTIAL SPECIALTY CODE

П

## A. TYPICAL BACK-TO-BACK BATHS

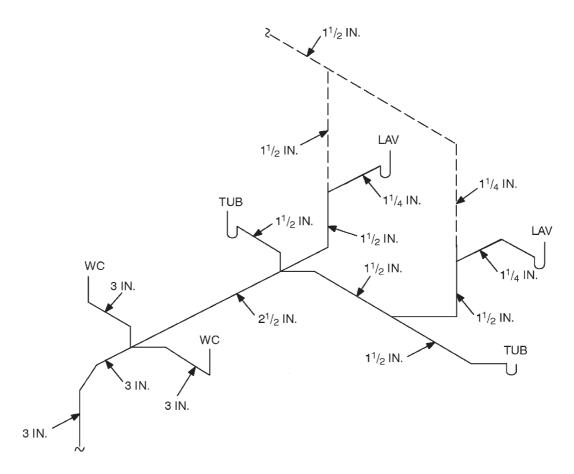


## B. DOUBLE BATHS WITH FIXTURES ON COMMON HORIZONTAL BRANCH, COMMON WET VENT



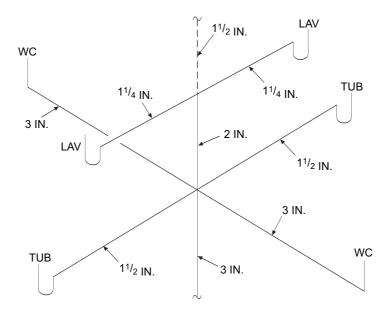
C. DOUBLE BATHS WITH WASTE FIXTURES ON COMMON HORIZONTAL BRANCH, INDIVIDUAL WET VENTS

FIGURE N2
TYPICAL DOUBLE-BATH WET-VENT ARRANGEMENTS

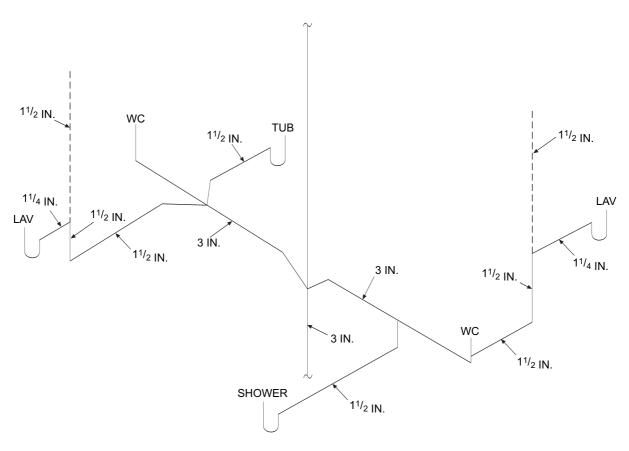


For SI: 1 inch = 25.4 mm.

FIGURE N3
TYPICAL HORIZONTAL WET VENTING



A. VERTICAL WET VENTING



B. HORIZONTAL WET VENTING

FIGURE N4
TYPICAL METHODS OF WET VENTING

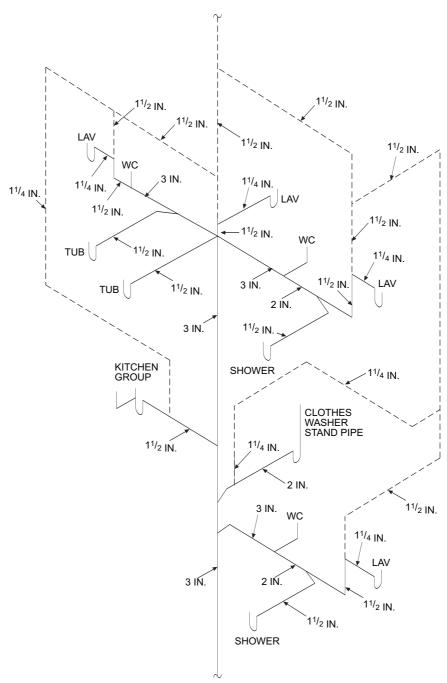


FIGURE N5
SINGLE STACK SYSTEM FOR A TWO-STORY DWELLING

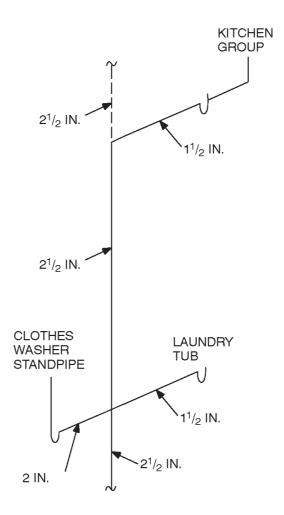


FIGURE N6 WASTE STACK VENTING

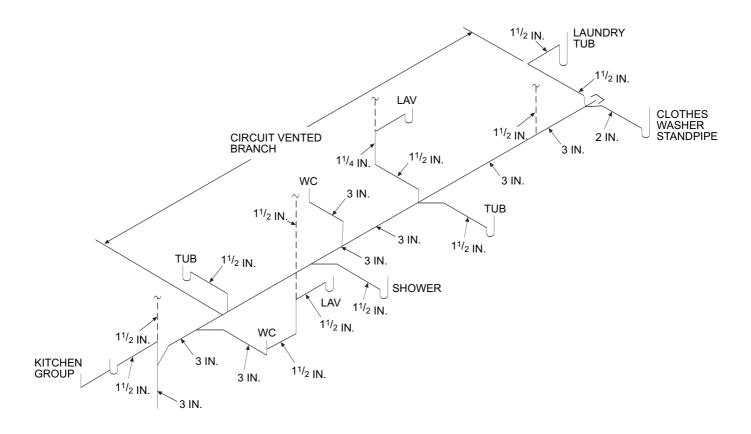


FIGURE N7
CIRCUIT VENT WITH ADDITIONAL NONCIRCUIT VENTED BRANCH